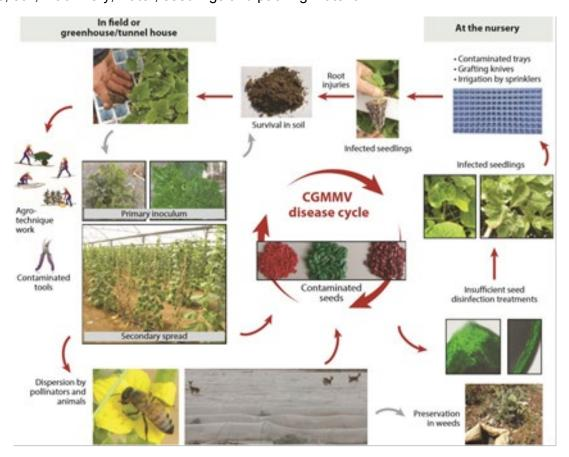
Cucumber green mottle mosaic virus: improved management options

Introduction

Cucumber green mottle mosaic virus (CGMMV) is a tobamovirus that can infect cucurbit plants and is responsible for significant economic losses worldwide There are several strains of CGMMV worldwide and the primary avenue for spread is through contaminated seed. This provides an infection route between countries and new uninfected cucurbit growing areas.

CGMMV is a highly stable particle that can persist on plant debris, soil, water and seed. Transmission in the ground occurs when seedlings come into contact with contaminated plant debris, soil, machinery, water, seedlings and packing material.



Weeds and grasses identified as potential hosts of CGMMV

In glasshouse trials and field surveys, a number of weeds and grasses have been identified as potential hosts of CGMMV. These plants do not show any physical symptoms, making it more difficult to determine if CGMMV is present.

Scientific name	Common name
Solanum nigrum	Black nightshade
Amaranthus viridis	Amaranth
Portulaca oleracea	Pigweed



Scientific name	Common name
Urochloa mosambicensis	Sabi Grass
Physalis minima	Wild Gooseberry
Eleusine indica	Crowfoot Grass
Tribulus terrestris	Caltrop


Non-hosts of CGMMV

A range of vegetable and cover crop species were selected for testing to identify whether they are hosts of CGMMV. Dry and wet season crops were tested including:

- sweetcorn
- snake bean
- okra
- capsicum
- peanuts
- sorghum.

Research has identified that these crops are not hosts of the virus, nor do they harbour it for further spread. Sorghum is the most widely used wet season cover crop in the Northern Territory, it is not a host nor will it enable persistence of the virus in the environment

Signs and symptoms



Identifying CGMMV within crops can be difficult early on as visual symptoms may not be observed or distinguishable from other viruses until two-six weeks following infection. This is also dependent upon factors including, initial titre of the virus, temperature during infection, cultivar

and species of host which can influence level/load of symptomology.

Melons rarely show symptoms on the outside, however browning and lesions on the peduncle may indicate infection.

When an infected fruit is cut open, the internal structure is sponge like with a meat texture. In this case, fruit is not suitable for sale.



Role of bees and the persistence of CGMMV in honey bee hives



Viable CGMMV found in hives from pollen, honey and adult bees. There is strong evidence that honey bees can introduce CGMMV into clean cucurbit plants. Trials in Israel have shown that bees are able to transfer CGMMV from infected cucurbit plants to clean cucurbit plants in a shade house under specific conditions.¹

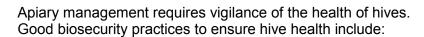
Two field trials were conducted in the Northern Territory to assess the role of bees in transmitting the virus. On each occasion, CGMMV was found on the flowers but not the leaves, suggesting that pollinators can introduce the virus into uninfected areas.

All hive products (adult bees and brood, honey, pollen, empty cells, propolis) from the Northern Territory and Queensland trials have been shown to contain CGMMV. The pollen, honey and adult bees have the highest prevalence of the virus. The viability of CGMMV in hive products has been tested. So far, viable virus (capable of causing infection in plants) has been isolated from pollen, honey and adult bees. It is not currently known how long CGMMV remains viable inside bee hives.

CGMMV is typically found on the flower indicating transmission by bees/pollinators

Good apiary management

Honey bees come into contact with CGMMV when collecting pollen and nectar through their regular foraging activities. Although live CGMMV has been identified in bee hives there is no evidence that CGMMV affects their health. There is some evidence that bees are able to move the virus from CGMMV positive plants to healthy plants and thus transmit the virus but it is unclear whether transmission is also due to mechanical means.



- regularly checking brood production and appearance
- honey production and worker bee behaviour and appearance.

Other practices that maintain hive hygiene include:

- quarantining and isolating new entrants to the apiary. For bee diseases this is typically four-six weeks
- clean all equipment between hives or loads of hives. If possible, have separate equipment between loads
- store equipment and consumables on the apiary in such a fashion that bees cannot access it
- hive components should only be interchangeable within a load
- honey supers should be separated at the extraction plant and not interchangeable between loads
- the extraction plant and hive equipment should be cleaned between loads to ensure all wax and honey debris is removed. Typically this is done using hot water or steam cleaning.



Understanding CGMMV biology in contaminated soil

CGMMV can persist in the soil for at least 12 months and longer if infected plant debris is present. It is recommended infesed areas are kept weed free of potential hosts (cucurbits and weeds) to ensure the lifecycle of the virus articles ends. This process can take more than 12 months. In the USA, it is recommended that infested soils are left to fallow for three years.

Planting in contaminated soil increases the risk of an infection in the seedlings which can then subsequently infect nearby plants by mechanical means.



Improving diagnostics for plant and seed material

Research efforts have improved the speed and accuracy of CGMMV diagnostics. The project validated a new dipstick test kit which is now commercially available. This test has some cross sensitivity with papaya ringspot virus (PRSV) but provides a fast and accurate in field solution.

A new laboratory test was developed which can detect a range of different viruses that routinely infect cucurbits including: CGMMV, PRSV, zucchini yellow mosaic virus and watermelon mosaic virus.

This new laboratory test is yet to be validated with samples collected from the field.

Biosecurity considerations

Farm biosecurity plans should identify risks of transmission of CGMMV onto and off the property and measures growers have implemented to address those risks. Such measures may include:

- restricting farm visitor access
- minimising entry and exit of vehicles
- using footbaths upon entry and exit to the property
- cleaning and disinfecting tools and machinery.

Other biosecurity practices that will help limit the spread of CGMMV include:



- sterilisation of vehicles, equipment, plant trays, tools and footwear with potassium peroxymonosulfate or freshly prepared 1% sodium hypochlorite (NaOCI) bleach or 2% Virkon™ S.
- disposal on site of suspect plants and crop residues by burning or deep burial.
- removal of weeds that may harbour viruses in and around cucurbit crops.
- developing a biosecurity plan for your farm. A template for a CGMMV Farm Biosecurity Plan is available from the Melon Australia website¹.

¹ www.melonsaustralia.org.au/CGMMV Farm Biosecurity Planner.pdf

For more information contact

Dr Lucy Tran-Nguyen

Principle Molecular Scientist Department of Primary Industry and Resources

Phone: +61 8 8999 2235

or email <u>Lucy.Tran-Nguyen@nt.gov.au</u>



This project has been funded by Hort Innovation using the vegetable research and development levy and funds from the Australian Government. For more information on the fund and strategic levy investment visit horticulture.com.au